Electric Strikes - European Series **GK500 Series** Durable, Versatile Strikes for Residential & Business





The GK500 European series electric strikes are designed for use with a night latch or mortise lockset. The GK515/525/545 provides hold-open function (internal) that enables the strike to stay unlocked until the actual opening of the door. The GK520/525 features a mechanical lever for manual release. The GK530/540/545 electric strikes have a stainless steel keeper for enhanced security.

Standard Features

- Endurance 1,000,000 cycles
- Non-handed fully reversible
- Zinc alloy construction
- Static strength
 - 800 lbs (363Kg) (For GK500/510/515/520/525)
 - 1000 lbs (454Kg) (For GK530/540/545)

Other Features

- Hold-open function (Internal)
- Mechanical lever (For GK520/525)
- Adjustable keeper
- Latch monitor

Patents, Approval, and Listings

• CE: EC741012-01 (GK500,GK505, GK510, GK515)

Faceplates

- Stainless steel/Grey powder coated finish
- 4 Different faceplates included for surface or mortise installation

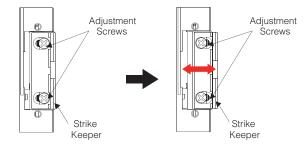


Models	Voltage (VDC)	Mode	Latch Throw (mm)	Adjustable Keeper	Hold-Open (Internal)	Mechanical Lever	Optional Faceplates
GK500 *GK500M	12 or 24	Fail-safe	9	•	_	_	FP-GK160 FP-GK250 FP-GK106 FP-GK110
GK510 *GK510M	12 or 24	Fail-secure	9	•	_	_	FP-GK160 FP-GK250 FP-GK106 FP-GK110
GK515 *GK515M	12 or 24	Fail-secure	9	•	•	_	FP-GK160 FP-GK250 FP-GK106 FP-GK110
GK520	12 or 24	Fail-secure	9	•	_	•	FP-GK160 FP-GK106
GK525	12 or 24	Fail-secure	9	•	•	•	FP-GK160 FP-GK106
**GK530	12 or 24	Fail-safe	13	_	_	_	FP-GK160 FP-GK250 FP-GK106 FP-GK110
**GK540	12 or 24	Fail-secure	13	-	_	_	FP-GK160 FP-GK250 FP-GK106 FP-GK110
**GK545	12 or 24	Fail-secure	13	-	•	_	FP-GK160 FP-GK250 FP-GK106 FP-GK110

*Includes latch monitor.

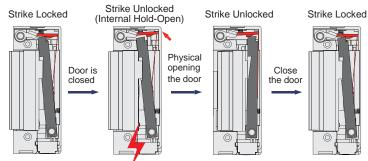
** Available with stainless steel keeper.

Adjustable Keeper



The GK550/580 series features an adjustable keeper that can be moved horizontally to compensate for installation difficulties such as warped doors. (Maximum adjustable range: 3mm)

Hold-Open (Internal)



(Electric Impulse)

Mechanical Unlocking

Push down

the lever

back manually.

Strike Unlocked



The hold-open function (Internal) enables strike to become unlocked after single electric impulse. The electric strike is open until physical opening the door, then the latch is coming back to standard position (closed). Internal hold-open has no extending switch and does not have to be adjusted to the door latch.

Push up the lever

The GK520/525 features a mechanical lever that can

be activated to keep the strike opened until pushed

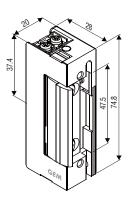
Strike Locked



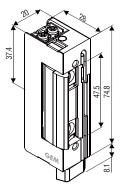
Copyright © Gianni Industries, Inc. All rights reserved. DM-CA-Electric-Strikes-GK500-Euro-Series 2016.07.19

GK500 European Series Solenoid Dimensions

GK500 Series



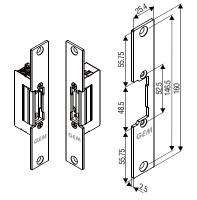




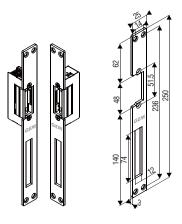
GK500 European Series with Faceplate Options

FP-GK160

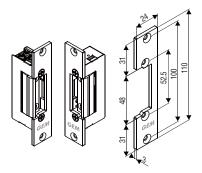
Mortise mount



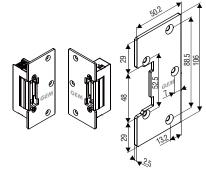
FP-GK250 Mortise mount



FP-GK110 Mortise mount



FP-GK106 Surface mount



All dimensions in mm

